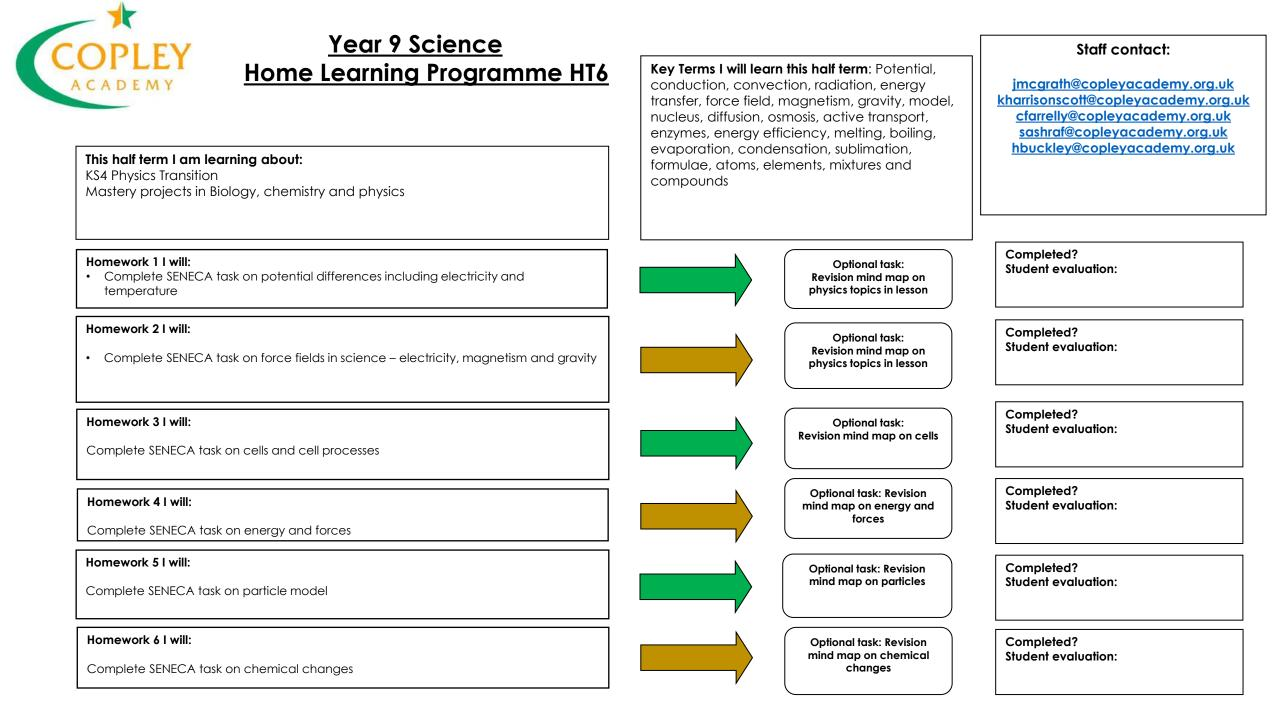


COPLEY ACADEMY

<u>Year 9 English</u> <u>Home Learning Programme – HT6</u>

This half term I am learning: Poems from the Power and Conflict Cluster of the AQA GCSE Anthology ready for my GCSE Literature course.	Key Terms I will learn this half term: prophet hubris in media res	Staff contacts: @copleyacademy.org.uk
Homework 1 I will: Read the article "Ozymandias -Should Ancient Artifacts Return Home?" Due:	Optional task: Watch Ozymandias as performed by Spitting Ink on YouTube	Completed? Student evaluation:
Homework 2 I will: Read the article " <i>London</i> and Blake" Due:	Optional task: Watch Spitting Inks performances of London and Storm on the Island on YouTube	Completed? Student evaluation:
Homework 3 I will: Read the article Wilfred Owen's Attitudes Towards War Due:	Optional task: Watch Spitting Inks performances of Exposure and Prelude on YouTube	Completed? Student evaluation:
Homework 4 I will: Read the article My Last Duchess Victorian Ideals Due:	Optional task: What other poems did Browning write? Which is your favourite dramatic monolgue?	Completed? Student evaluation:
Homework 5 I will: Read the article Charge of The Light Brigade, What is a Hero? Due:	Optional task: Who is your hero? Can you write a poem about them?	Completed? Student evaluation:
Homework 6 I will: Read the article History of Northern Ireland Due:	Optional task: How has the history of Northern Ireland affected Greater Manchester?	Completed? Student evaluation:





Year 9 DRAMA Home Learning Programme HT6

This half term I am learning:

Shakespeare: Macbeth

Homework 1:

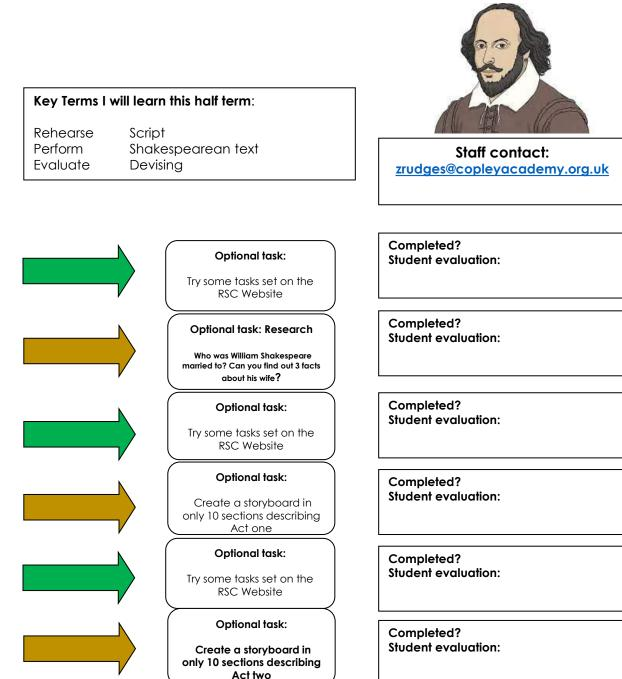
Research the life and works of William Shakespeare. This can be presented in a range of creative ways including; Information brochure, poster, 3D Model, painting, etc.

Homework 2:

Create a poster advertising a performance of 'Macbeth' Be sure to include key characters and quotes from the play.

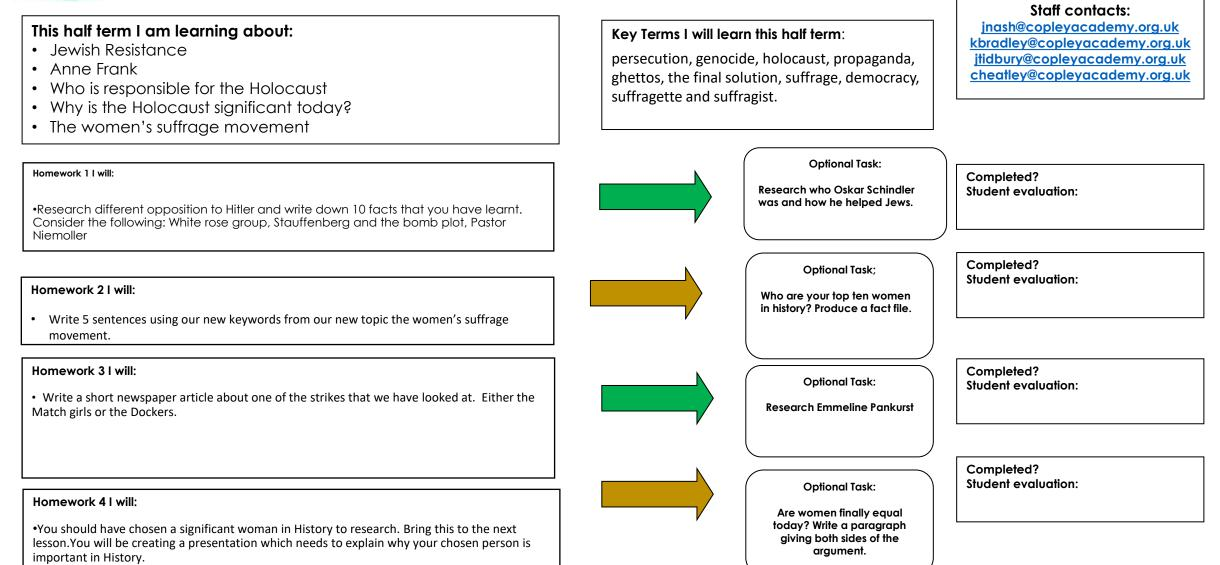
Homework 3:

Rehearse script ready for assessment lesson.



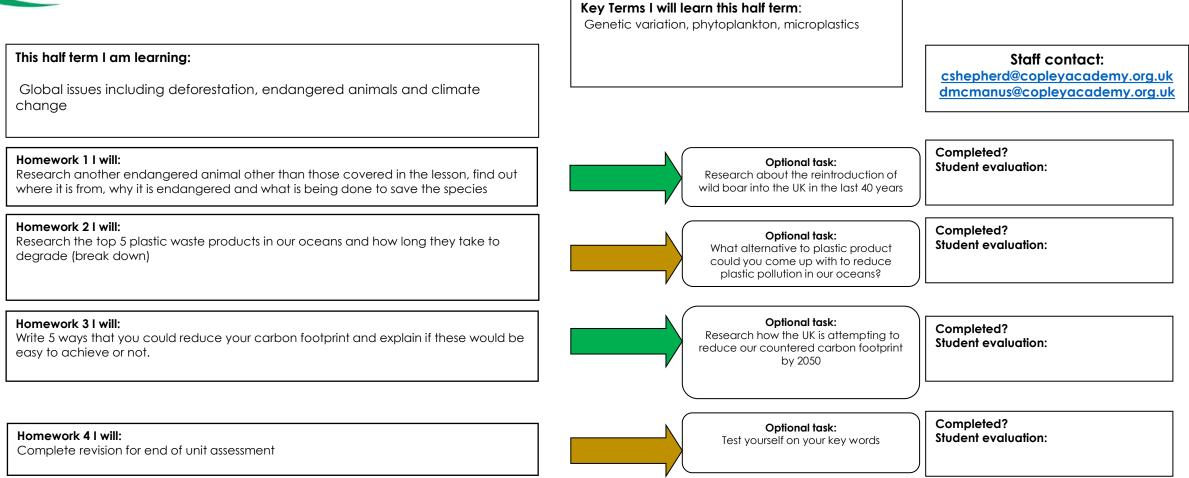


Year 9 History Home Learning Programme Half Term 6





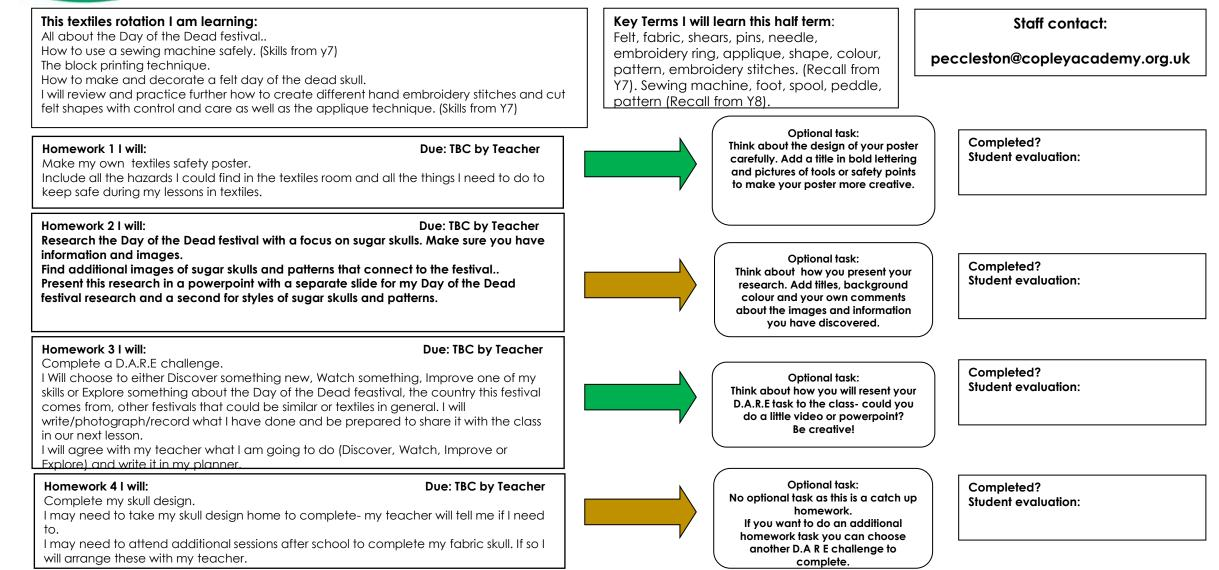
Year 9 Geography Home Learning Programme HT6





Year 9 Textiles Rotation Home Learning Programme

Project: Day of the Dead Project





Year 9 Computing Home Learning Programme Half Term 6 (2021-22)

This half term I am learning: Key Skills Project using Microsoft applications	Staff contact: Mr J McTeigue
Learners will be creating a project using key skills they will need in y10 & 11. The key skills will include being able to use Microsoft applications effectively.	jmcteigue@copleyacademy.org.uk

Homework Due: 08/07/22 Students are to create a presentation based on the work they have done this $\frac{1}{2}$ term. The presentation should consist of a minimum 3 slides, include images and text. Students should find information on the skills they have used while creating their project.

Research & summary Presentatio n should be minimum 3 slides. Use of the internet is permitted. Completed? Student evaluation:



<u>Year 9 German</u> Home Learning Programme HT6

	Key Terms I will learn this half term:		
This half term I am learning: • Childhood	I have my Sentence Builder booklet with all the key questions in it.	Staff contact: ajones@copleyacademy.org.uk afitton@copleyacademy.org.uk	
Homework 1 I will: • .Vocab learning based on what I was able to do when I was younger	Optional task: Try and find a German song to listen to. Download Lyrics Training	Completed? Student evaluation:	
 Homework 2 I will: Grammar activity based on modal verbs in different tenses. 	Optional task: Find a German recipe that you would like to make	Completed? Student evaluation:	
Homework 3 I will: Revision for the end of year test.	Optional task: Complete some tasks on DuoLingo	Completed? Student evaluation:	
Homework 4 I will:	Optional task Watch your favourite programme in German	Completed? Student evaluation:	
Homework 5 l will: •	Optional task:	Completed? Student evaluation:	
Homework 6 I will:	Optional task:	Completed? Student evaluation:	



Year 9 Hospitality and Catering Home Learning Programme HT6

This half term I am learning: The different sectors that make up the hospitality and catering industry, the roles of people who operate within it, and some of the Law that governs the operation

Homework 1 | will: research the role Environmental Health Officers (EHOs) are employed to: Environmental Health Officers (EHOs) enforce many Acts (laws). These include: Environmental Health Officers (EHOs) enforce many Acts (laws). These include:

•Homework 2 | will: Create a Fact Sheet on types vegetarian diets

•Homework 3 I will research breads from around the world, and explain why bread is a staple food

Homework 4 I will: Explain the function of eggs in a swiss roll, describe the cHracteristics of a successful foam mixture for swiss roll and a auick test for when the mixture has enough air in it

•Homework 5 Find out the origin of Chow mein recipe and varieties of the chow mein recipes

Homework 6 I will:

Chicken is a high risk protein food, that can cause food poisoning and explain how to test if your cooked chicken is safe to eat

Key Terms I will learn this half term: hospitality establishments commercial, non commercial, residential, special diets,

Optional task:

The legislation that catering establishments must adhere to isGeneral Food Hygiene Regulations (1995) cover the following aspects of food safety, premises, staff general food hygiene practices.

Optional task: Everyone should be a Vegetarian '- Do you agree or disagree with this statement?

> Optional task: Explain the science of bread making

•Create a simple design for a deco Swiss roll

Student evaluation:

Completed? Student evaluation:

Completed? Student evaluation:

Completed? Student evaluation:

Completed?

Student evaluation:

Staff contact:

XXX@copleyacademy.org.uk

Completed? Student evaluation:

Completed?

Optional task:, Make a list of the traditional equipment that

•Optional task: Explain the reasons

are used for a chow mein recipe

why there are Specific temperatures at which to store or hold food.



Year 9 Art and Design Home Learning Programme Term 3

This term I am learning:

How to present all my Tim Burton work including my clay work with comments explaining and evaluating my work.

How to select, compose, trace, cut and draw a portrait of a famous person. How to show growing skill and control when adding pattern and colour to my portrait.

Key Terms I will learn this term:

Annotation, composition, trace, zentangle, feature.



Homework 1 | will:

Due: TBC by Teacher

Research into a range of famous celebrities- these can be from TV, music, film or online. The images must be head and shoulder close-up photos which clearly show the features of the famous person. Try to find images that have a funny expression, lots of hair or where your chosen person is wearing sunglasses.

Homework 2 I will:

Select one image of a famous person and make sure you have enlarged it to fill on page of A4 when printed. Send it to your teacher in time for it to be printed off for the following lesson.

Homework 3 I will:

Due: TBC by Teacher

Due: TBC by Teacher

Complete a D.A.R.E challenge.

I Will choose to either Discover something new, Watch something, Improve one of my skills or Explore something about Tim Burton, faces or art in general. I will

write/photograph/record what I have done and be prepared to share it with the class in our next lesson.

I will agree with my teacher what I am going to do (Discover, Watch, Improve or Explore) and write it in my planner.



Optional task: Think about how you will resent your D.A.R.E task to the class- could you do a little video or powerpoint? Be creative!

Project: Portraits and Faces Project

Optional task:

Think about the layout and presentation

of your step by step, add a title with

creative lettering and small drawings for

each step of the making process. Add drawings of the tools you will use and how

you will set out your area when making your head next lesson.

Optional task:

Attend the after school session to add

more detail to my head. The more shapes and patterns I can add to my head that connect to Tim Burton's work the better it will look when it is finished. Completed? Student evaluation:

Completed? Student evaluation:

Completed? Student evaluation:



Year 9 3d Product Design Rotation Home Learning Programme

This 3d rotation I am learning:

- All about Memphis design. I will
- Produce independent research on the Memphis design group and angle poise lamps
- Design my own Acrylic lamp based on the Memphis design group.
- Design the acrylic pieces using CAD software which will allow the pieces to be laser cut.
- Solder my own electric circuit so the lamp will function

Due: TBC by Teacher

Design a lamp based on the work we have been doing in class. I will remember the key shapes and colours of Memphis design and if need be I will do more research. This will be drawn on A5 paper, ready to be stuck in to my book next lesson

Homework 2 I will:

Homework 1 I will:

Due: TBC by Teacher

Draw out my final design in 3d. I will add the colours and patterns which have been inspired by Memphis design. If I am struggling I can watch a video which has been posted on teams

Homework 3 I will:

Due: TBC by Teacher

Complete a D.A.R.E challenge.

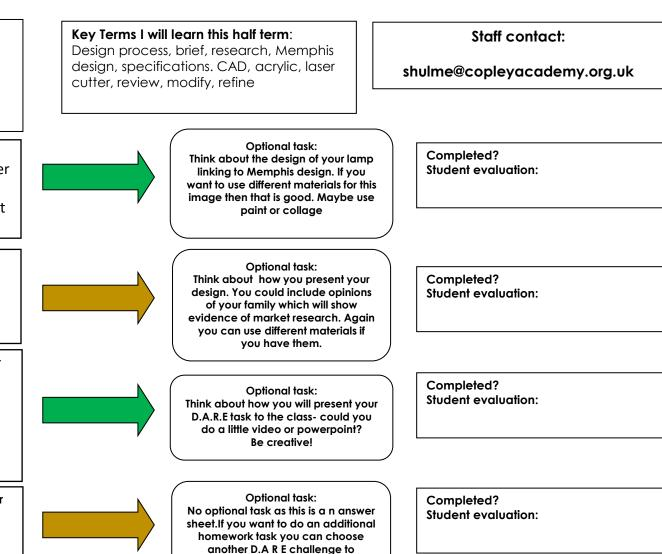
I Will choose to either Discover something new, Watch something, Improve one of my skills or Explore something about puppets, Timbers or product design in general. I will write/photograph/record what I have done and be prepared to share it with the class in our next lesson.

I will agree with my teacher what I am going to do (Discover, Watch, Improve or Explore) and write it in my planner.

Homework 4 I will:

Due: TBC by Teacher

Complete the evaluation worksheet which needs me to recall my knowledge and understanding of the tools I have used. I will need to use subject specific key words



complete.